M.V.MUTHIAH GOVERNMENT ARTS COLLEGE FOR WOMEN

(Affiliated to Mother Teresa Women's University, Kodaikanal)
Re-accredited with 'A' grade by NAAC
DINDIGUL – 624 001, TAMILNADU



GENDER AUDIT REPORT 2018-2019 to 2022-2023

M.V.MUTHIAH GOVERNMENT ARTS COLLEGE FOR WOMEN



(Affiliated to Mother Teresa Women's University, Kodaikanal)
Re-accredited with 'A' grade by NAAC
DINDIGUL – 624 001, TAMILNADU

TEL: 0451 - 2460120 FAX: 0451 - 2460120

E-mail: mvmwdindigul@gmail.com www.mvmcollegedindigul.org

GENDER AUDIT REPORT

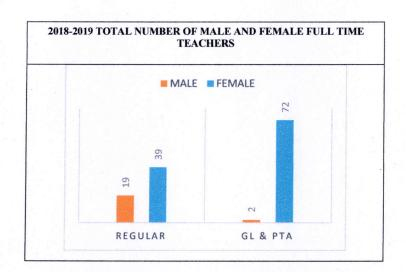
M.V.Muthiah Government Arts college is rendering the service to empower the women status through education. There are 13 UG, 11 PG, 7 M.Phil and 3 Ph.D programme are offered to the rural sector students. The research programme is offered by Mathematics, Computer Sciences and English departments. Apart from the PGDCA diploma course, a government sponsored certificate course on CLP is being offered by the Computer Science Department. Among the total faculty strength, 30% staff members are Men and they are working here since 2013 and the duties are allotted equally to them.

The college adopts a number of innovative Programme and healthy practices to encourage inter- disciplinary academic pursuit. The individual duties such as IQAC, NAAC, UGC, RUSA, PTA, Sports, Placement cell, NaanMuthalvan, Soft skill, NSS, Legal literacy club, Cyber crime, Thathapatti club, Rotaract club, YRC, RRC, Consumer club and other department duties are allotted to all the faculty without any gender discrimination. The staffs are responsible for conducting periodic programme so as to pave the way to enrich and empower the students with good academic as well as co-curricular skills. To assess the quality and able function of college, IQAC initiates for gender audit with analyzes in the form of graph, evaluates for future plan deployment.

For the past 5 academic years, the strength of teaching faculty and non teaching staff are collected based on gender. Both the male and female teachers take care of their wards involved in mentor and mentee system. The non teaching staff discharges official work, records maintenance, laboratory management along with ensuring the safety and security of college environment.

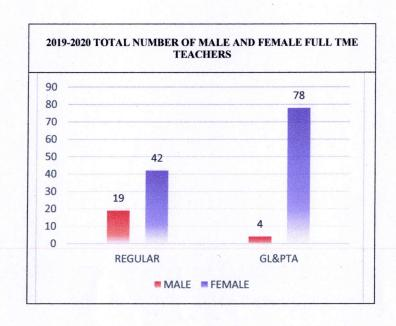
ACADEMIC YEAR-2018-2019

DEPARTMENT	REG	ULAR	GL o	& PTA	TOTAL
DEPARTMENT	Male	Female	Male	Female	IUIAL
Statistics	_	1	-	-	1
Tamil	3	3	-	13	19
English	1	8	-	10	19
History	4	5	-	1	10
Economics	1	4	-	8	13
Commerce	2 .	2		6	10
Maths	4	-	-	10	14
Physics	1	2		1	4
Chemistry	-	2	<u>-</u>	5	7
Botany	1	1	2	2	6
Zoology	1	4	-	1	6
Geography		2	-	8	10
Computer science	1	5	<u>-</u>	7	13
BBA	_	_		_	
TOTAL	19	39	2	72	132



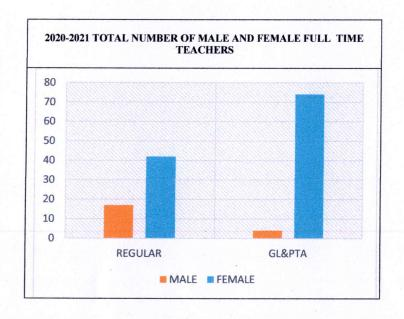
ACADEMIC YEAR 2019-2020

DEPARTMENT	REG	ULAR	GL	& PTA	TOTAL
DEPARTMENT	Male	Female	Male	Female	IOIAL
Statistics		. 1		-	1
Tamil	3	5	-	14	22
English	2	7	-	11	20
History	3	6	-	1	10
Economics	1	4	-	9	14
Commerce	2	2	-	7	11
Maths	4	-	-	10	14
Physics	1	2	1	1	5
Chemistry	-	2	_	6	8
Botany	1	1	2	2	6
Zoology	1	3	1	3	8
Geography		2		8	10
Computer science	1	6	-	6	13
BBA	-	1	-	-	. 1
TOTAL	19	42	4	78	143



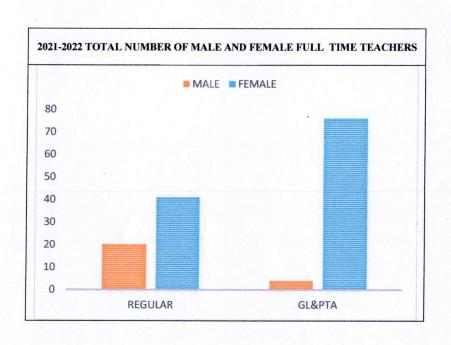
ACADEMIC YEAR 2020-2021

DEPARTMENT	REC	GULAR	GL	& PTA	TOTAL	
DEFARINENT	Male	Female	Male	Female	TOTAL	
Statistics		1	2		1	
Tamil	3	5	-	14	22	
English	2	7	-	10	19	
History	3	5	-	1	9	
Economics	1	3	-	10	14	
Commerce	-	4	-	5	9	
Maths	4		-	11	15	
Physics	1	2	1	1	5	
Chemistry	-	2	-	6	8	
Botany	1	1	2	1	5	
Zoology	1	3	1	2	7	
Geography	-	2	-	8	10	
Computer science	1	6	-	5	12	
BBA	- 2	1	-	-	1	
TOTAL	17	42	4	74	137	



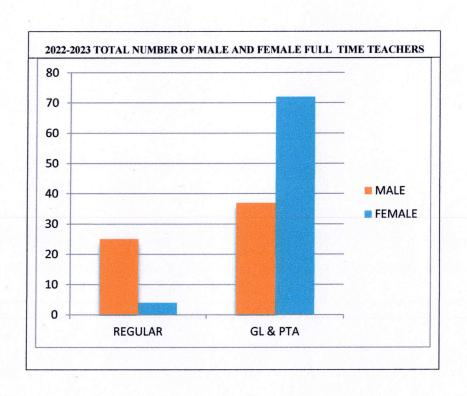
ACADEMIC YEAR 2021-2022

DEDADTMENT	REC	GULAR	GL	& PTA	TOTAL	
DEPARTMENT	Male	Female	Male	Female	TOTAL	
Statistics	-	1	-	-	1	
Tamil	3	4	-	14	21	
English	2	7	P/4 -	10	19	
History	4	4	-	1	9	
Economics	1	2	-	9	12	
Commerce	2	2	-	7	11	
Maths	4	-	-	11	15	
Physics	1	2	1	2	6	
Chemistry	-	2	-	5	7	
Botany	1	2	2	1	6	
Zoology	1	4	1	3	. 9	
Geography	-	2		7	9	
Computer science	1	6	-	6	13	
BBA	- T	3		-	3	
TOTAL	20	41	4	76	141	



ACADEMIC 2022-2023

DEDADTMENT	REG	ULAR	G	L & PTA	TOTAL	
DEPARTMENT	Male	Female	Male	Female	TOTAL	
Statistics	-	1	-	-	1	
Tamil	3	3	-	12	18	
English	3	5		10	18	
History	5	3	2	-	10	
Economics	1	2	-	9	12	
Commerce	2	2	-	6	10	
Maths	4	-	-	11	15	
Physics	1	2	1	2	6	
Chemistry	1	2	-	6	9	
Botany	1	2	1	1	5	
Zoology	2	3	-	3	8	
Geography	_	2	-	6	8	
Computer science	1	7	-	6	14	
BBA	1	3	-	-	4	
TOTAL	25	37	4	72	138	



TOTAL NUMBER OF MALE AND FEMALE FACULTIES FOR 5 COMPLETED ACADEMIC YEARS:

Academic year	Male	Female	Male	Female	Total
2018-2019	19	39	2	72	132
2019-2020	19	42	4	78	143
2020-2021	17	42	4	74	137
2021-2022	20	41	4	76	141
2022-2023	25	37	4	72	138

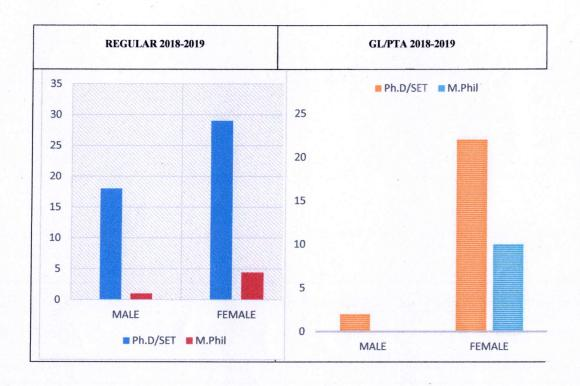
The number of male and female faculty members for the past 5 academic years have been collected, tabulated and presented in the form of graphical representation. The results showed that female faculties outnumber the male and found to be more in number since it is women's educational institution. Moreover the governing council body is represented by higher number of women HODs and with a lower number of two male faculties representing Maths dept and library. Similarly the total number of full time teachers calculated for 5 years revealed that 2019-2020 and 2021-2022 were found to be little higher than other years.

2018-2019

The Highest qualification of both male and female faculty members for the past 5 academic years have been collected, tabulated and presented in the form of graphical representation. The results showed that female faculties outnumber the male with highest doctorate degree/NET/SLET/SET and men are found to be less in number with higher qualification of doctorate degree/NET/SLET/SET. The other faculties are with M.Phil and very few are PG degree holders.

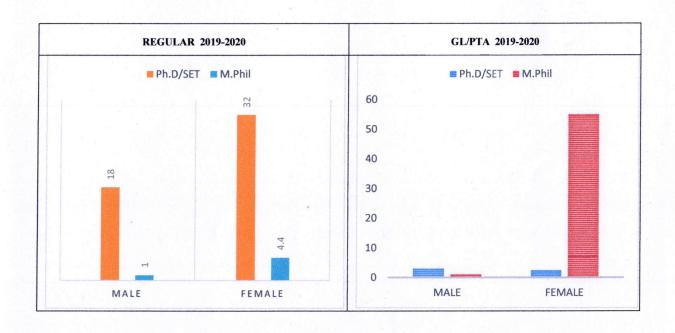
NUMBER OF MALE AND FEMALE WITH HIGHEST QUALIFICATION:

		REGI	ULAR			GL &	2 PTA		
DEPARTMENT	Male		Female		Male		Female		TOTAL
	Ph.D/SET	M.Phil	Ph.D/SET	M.Phil	Ph.D/SET	M.Phil	Ph.D/SET	M.Phil	
Statistics	-	-	-	1	-	-	-	-	1
Tamil	3	-	3	-	-	-	8	- 5	19
English	1	-	4	4		-	SET 3	7	19
History	4	-	3	2		-	1	-	10
Economics	1	-	4	-		-	2	6	13
Commerce	2	- 1	2	-	-	-	2	4	10
Maths	3	1	-	-	-	-		10	14
Physics	1	-	2	-		<u>.</u>	- 1	-	4
Chemistry	· · ·	-	2	-	- /- <u>-</u> 2./53	-	-	5	7
Botany	1		1	-	2	-	SET 1	1	6
Zoology	1		4	- 1	-	-	-	1	6
Geography	<u>-</u>	-	2	-	<u>-</u>	-	4	4	10
Computer science	1	-	2	3	-	-	-	7	13
BBA		-	<u>-</u>	_	_	<u>-</u>	_		-
TOTAL	18	1	29	10	2	-	22	50	132



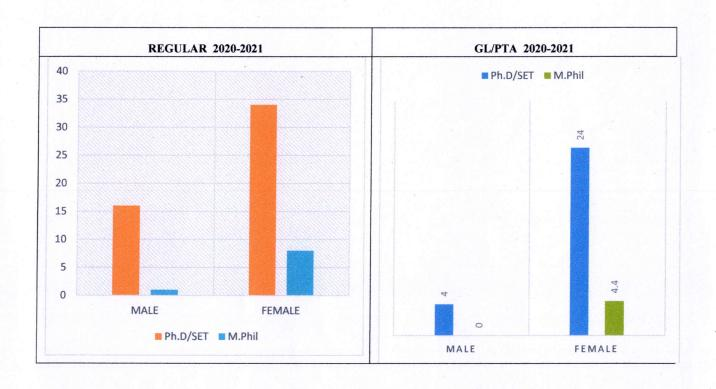
2019-2020 NUMBER OF MALE AND FEMALE WITH HIGHEST QUALIFICATION:

		REG	ULAR			GL	& PTA		
DEPARTMENT	Ma	le	Fema	ale	Male		1	Female	TOT
DEPARTMENT	Ph.D/S ET	M.Ph il	Ph.D/SE T	M.Ph il	Ph.D/S ET	M.Ph il	Ph.D/ SET	M.Phil	AL
Statistics	-	-	-	1	-	-	-	-	1
Tamil	3	-	5	-	-	-	9	5	22
English	2	-	4	3	-	-	SET 3	8	20
History	3	-	4	2	-	-	11-11	1	10
Economics	1	-	3	1	-	-	3	6	14
Commerce	2	-	2	-	-	-	2	M.PHIL 3 M.COM 2	11
Maths	3	1	-	-		-		10	14
Physics	1	-	2	-	-	M.SC	-	1	5
Chemistry	-	-	2	-	-	-	-	6	8
							SET 1		
Botany	1	-	1	-	2	-	PH.D 1	-	6
Zoology	1	_	3	-	1	-	1	2	8
Geography		_	2	-	-	-	3	5	10
Computer science	1	-	3	3	-	-	-	6	13
BBA	-	-	1	-		-	-	-	1
TOTAL	18	1	32	10	3	1	23	55	143



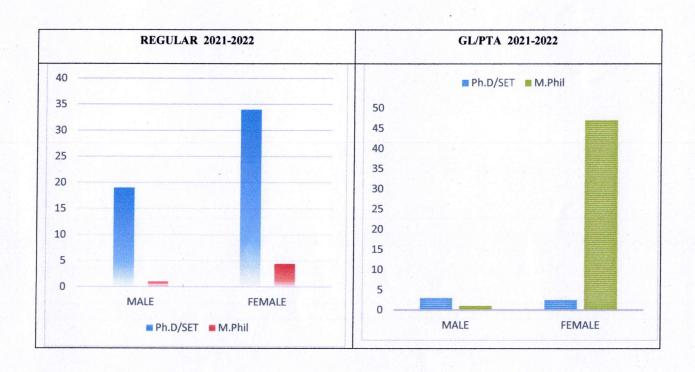
NUMBER OF MALE AND FEMALE WITH HIGHEST QUALIFICATION:

		REGI	ULAR			GL &	PTA		
DEPARTMENT	Male		Fema	Female		Male		Female	
	Ph.D/SET	M.Phil	Ph.D/SET	M.Phil	Ph.D/SET	M.Phil	Ph.D/SET	M.Phil	
Statistics	-	7-11		1	-	-	-	-	1
Tamil	3	-	5	-	-	-	9	5	22
English	2	-	4	3	-	-	SET 3	7	19
History	3	-	4	1	•	-	-	1	9
Economics	1	-	3	-	• • 7	-	3	7	14
Commerce	-	-	4	-	-	-	3	2	9
Maths	3	1	-	-	-	-	-	11	15
Physics	1		2	-	SET 1	-	-	-1	5
Chemistry	-		2		- 45 - 17 1		-	6	8
Botany	1	I	1 .	-	2		SET 1	J. 2000	5
Zoology	1	-	3	- L	1	-	-	2	7
Geography	-	-	2	-		-	5	3	10
Computer science	1	_	3	3	-	_	_	5	12
BBA	-	-	1	-	-	-		-	1
TOTAL	16	1	34	8	4		24	50	137



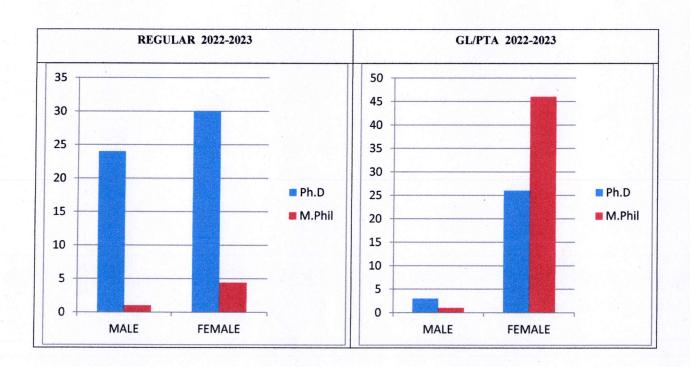
NUMBER OF MALE AND FEMALE WITH HIGHEST QUALIFICATION:

				G	L & PTA				
DEPARTMENT	Male		Fem	Female		Male		emale	TOT
DETAKTMENT	Ph.D/SE T	M.Phi	Ph.D/SE T	M.Phi	Ph.D/ SET	M.Phi l	Ph.D/S ET	M.Phil	AL
Statistics	-	-	-	1		-	-	-	1
Tamil	3	-	4	- 1	- 1	-	9	5	21
English	2	-	4	3	-	-	SET 3 PH.D 2	5	19
History	4		3	1	-		-	1	9
Economics	1	-	2	-	-	_	3	6	12
Commerce	2	-	2	-	-	-	3	M.PHIL 2 M.COM 2	11
Maths	3	1	-	-	-	-		11	15
Physics	1	-	2	-	-	M.SC 1	1	1	6
Chemistry	<u>-</u>	-	2	-	-	-	-	- 5	7
Botany	1	-	2	-	2	-	SET 1	-	6
Zoology	1	-	4	-	1	-	1	2	9
Geography	-	-	2	-	<u>-</u>	-	5	2	9
Computer science	1	-	4	2	-	-	1	5	13
BBA	-	-	3	-	-	-	-		3
TOTAL	19	1	34	7	3	1	29	47	141



TOTAL NUMBER OF MALE AND FEMALE WITH HIGHEST QUALIFICATION:

		REGI	ULAR			GL &	2 PTA		
DEPARTMENT	Male Female			ale	Male Femal			ıle	TOTAL
	Ph.D/SET	M.Phil	Ph.D/SET	M.Phil	Ph.D/SET	M.Phil	Ph.D/SET	M.Phil	
Statistics	-	-	-	1	-	-	-	-	1
Tamil	3	-	3	-	-	-	8	4	18
English	3	-	2	3	-	_	5	5	18
History	5	- ,	2	1	2	-	-	-	10
Economics	1	-	2	<u>-</u>	-	-	2	7	12
Commerce	2	-	2	-	- 7	-	3	3	10
Maths	3	1	-	-	-0.	-	-	11	15
Physics	1	-	2	-	-	1	1	1	6
Chemistry	1	-	2	-	-	-	-	6	9
Botany	1	-	2		1	-	-	1	5
Zoology	2	-	3		-	-	1	2	8
Geography	_	-	2	-	-	-	5	1	8
Computer science	1		5	2	-	-	1	5	14
BBA	1	-	3	-	-	-	-	-	4
TOTAL	24	1	30	7	3	1	26	46	138



CONSOLIDATED DATA OF MALE AND FEMALE FACULTIES WITH HIGHEST QUALIFICATION:

year	REG MALE Ph.D/SET	REG MALE M.Phil	REG FEMALE Ph.D/SET	REG FEMALE M.Phil	TEMP MALE Ph.D/SET	TEMP MALE M.Phil	TEMP FEMALE Ph.D/SET	TEMP FEMALE M.Phil	TOTAL
2018-2019	18	1	29	10	2	-	22	50	132
2019-2020	18	1	32	10	3	1	23	55	143
2020-2021	16	1	34	8	4	-	24	50	137
2021-2022	19	1	34	7	3	1	29	47	141
2022-2023	24	1	30	7	3	1*	26	43 3*	138

TOTAL NUMBER OF ASSOCIATE AND ASSISTANT PROFESSORS:

year	REG MALE ASSOCIATE	REG MALE ASSISTAN T	REG FEMALE ASSOCIA TE	REG FEMALE ASSISTAN T	TEMP MALE ASSISTA NT	TEMP FEMALE ASSISTAN T	
2018-2019	0	19	4	35	2	72	132
2019-2020	1	18	7	35	4	78	143
2020-2021	1	16	5	37	4	74	137
2021-2022	0	20	6	35	4	76	141
2022-2023	0	24	6	29	2	72	133
2022-2023	1	24	7	30	4	72	138

The college is established with 13 programmes which increases the number of teaching staff strength every year. The data was collected and tabulated for 5 years from 2018 onwards. According to the report, the total strength of staff is 138. The report revealed the total strength of staff have been collected and categorized as assistant and associate professors. Among the 138 faculties, 1 man and 6 women staff are serving as associate professors where 28 men and 102 women staff are serving as assistant professors respectively.

TOTAL NUMBER OF MALE AND FEMALE FACULTIES WHO GRACED THE ACADEMIC AND CO CURRICULAR ACTIVITIES.

YEAR	ASSOCIAT MEETING No of invite		ACADEN ACTIVIT No of cha		ANNUAL FUNCTION Number guests		Total number
7	MALE	FEMAL	MALE	FEMALE	MALE	FEMAL	
2018-2019	9	4	8	5	12	8	46
2019-2020	5	8	24	15	2	9	63
2020-2021	5	8	. 26	12	0	3	54
2021-2022	7	7	15	12	7	3	51
2022-2023	6	8	14	10	6	8	52

Our college has been maintaining its own tradition and pride since 1969. Every year, the staff and students have been enriched and exposed by conducting various academic programme and annual functions. The department wise Association meetings have been organized for students to enhance their skills and knowledge and to improve their academic endeavors. Both men and women academicians and reputed persons are invited to chair the programmes without any gender discrimination.

TOTAL NUMBER OF MALE AND FEMALE NON TEACHING STAFF

YEAR	REG MALE	REG FEMALE	REG FEMALE TECHNI CAL	TEMP MALE	TEMP FEMALE	TEMP TECHNICAL STAFF ASST	TOTAL
2018-2019	6	5	2	5	5	5	28
2019-2020	6	5	2	5	14	5	37
2020-2021	6	5	2	6	2	-	21
2021-2022	2	5	2	5	10	5	29
2022-2023	2	4	2	5	13	5	31

The total survey of Male and female non-teaching staff collected for the past five years from 2018 onwards was found to be 30.Out of 30 staff members, Regular male and female strength was 3 in each category; Regular technical female staff strength was 2. The temporary staff strength was 5 and 12of Male and female respectively; the temporary technical staff was 5. All the non-teaching staff members have been treated equally without having any gender bias and discriminations.

GENDER SENSITIZATION SURVEY:

A gender SENSITIZATION survey was conducted through online in Google form with 10 questions and posted the Google form link to students. A total number of 300 students responded for this sensitization program. The various suggestions put forth by the respondents are represented in the form of pie diagram.

GENDER SENSITIZATION SURVEY.

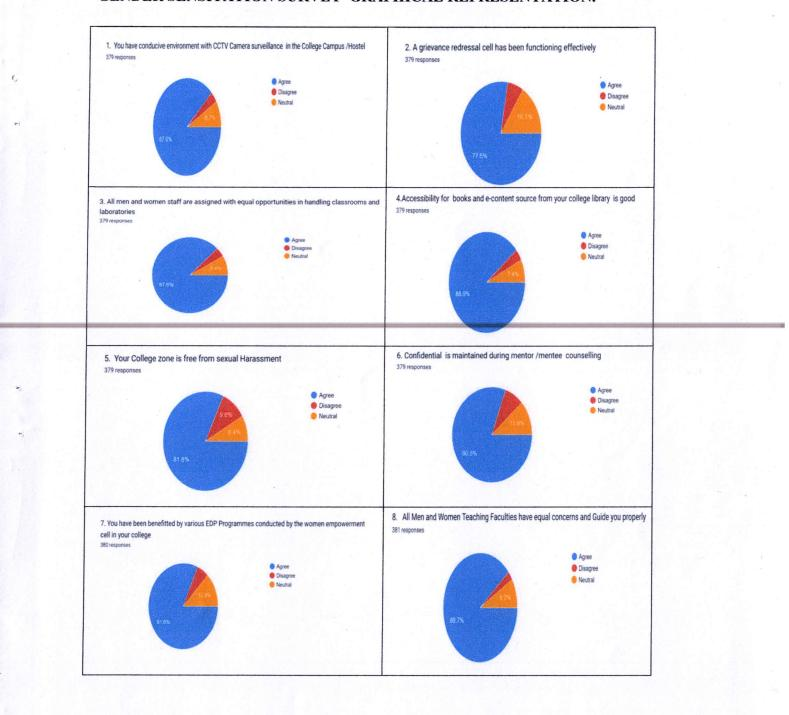
GOOGLE FORM LINK


https://docs.google.com/forms/d/e/1FAIpQLSeyFhjjj1TdF6dMlQBlh-v74lfwh-OqHV3C1GXOgdQJYry2JQ/viewform?vc=0&c=0&w=1&flr=0

SURVEY QUESTIONS.

M.Y.MUTHIAH GOVT ARTS COLLEGE FOR WOMEN-DINDIGUL- 624 001 TAMIL NADU. 2022-2023	Mail Id * Your answer	You have conducive environment * with CCTV Camera surveillance in the College Campus /Hostel	All men and women staff are assigned with equal opportunities in handling classrooms and laboratories
Students are solven't from the Quadrons and Submit your Feed Back Namen of the Quadrons and Students assess Go	Name of the Student *	○ Agree	Agree
S tribal	Your answer	O Disagree O Neutral	O Disagree O Neutral
180SEUP	Register number *		
Amilia	Your answer	A grievance redressal cell has been functioning effectively	4.Accessibility for books and e- content source from your college library is good
	Major and Year *	○ Agree	Agree
	Your answer	O Disagree Neutral	○ Disagree ○ Neutral
	7. You have been benefitted by * various EDP Programmes conducted by the women empowerment cell in	9. All Men and Women Non-Teaching * staff have concerns and Guide you properly	
exual Harassment	various EDP Programmes conducted by the women empowerment cell in your college	staff have concerns and Guide you	
Agree Disagree	various EDP Programmes conducted by the women empowerment cell in	staff have concerns and Guide you properly Agree	
Agree Disagree	various EDP Programmes conducted by the women empowerment cell in your college Agree	staff have concerns and Guide you properly Agree Disagree	
exual Harassment Agree Disagree Neutral Confidential is maintained during *	various EDP Programmes conducted by the women empowerment cell in your college Agree Disagree	staff have concerns and Guide you properly Agree Disagree Neutral	
Agree Disagree Neutral Confidential is maintained during * entor/mentee counselling Agree	various EDP Programmes conducted by the women empowerment cell in your college Agree Disagree Neutral 8. All Men and Women Teaching Faculties have equal concerns and	staff have concerns and Guide you properly Agree Disagree Neutral 10. Adequate toilets facilities are available in the College / Hostel Agree Disagree	
5. Your College zone is free from * sexual Harassment Agree Disagree Neutral Confidential is maintained during * nentor /mentee counselling Agree Disagree Disagree Neutral	various EDP Programmes conducted by the women empowerment cell in your college Agree Disagree Neutral 8. All Men and Women Teaching Faculties have equal concerns and Guide you property	staff have concerns and Guide you properly Agree Disagree Neutral 10. Adequate toilets facilities are available in the College / Hostel Agree Disagree Neutral	

GENDER SENSITATION SURVEY GRAPHICAL REPRESENTATION.





CONCLUSION.

- Of the total employees the working women outnumbered the male faculties.
- Among the faculties, the percentage of male faculties are recorded with highest qualification compared to the percentage of female Faculties.
- More number of assistant professors are working than ASSOCIATE PROFESSORS which Implies that the period of career promotion is lagging behind for some faculties.
- Like wise, equal importance is given in decision making about the gender of chief guests to serve as chair persons.
- The survey concluded that our campus is free from sexual harassment ensuring safe and conducive environment for girl students to study and progress further in their pathway.

AUDIT COMMITTEE MEMBERS

SUGGESTIONS / RECOMMENDATIONS

- Biased free atmoshere is highly appreciated.

un. you ollons
SIGNATURE

PRINCIPAL

1. AUDIT COMMITTEE MEMBER
OVE ATS COMES IN THE MEMBER
NILAKOTTAI - 624 268,
DINDIGUL DISTRICE,
CI 203.

Dr. S. P. Rajasekar, Pk. D.,
Assistant Professor
Department of Mathematics
Government Arts College for Women
NILAKOTTAI - 624 202.

SIGNATURE

2. AUDIT COMMITTEE MEMBER

Principal
Government Arts and Science
College for Women
Kodalkanal - 624 101.